PDC PURE DC® Power Supply - Installation Instructions

Model PDC-96-24

Please read all instructions prior to installation and keep for future reference!

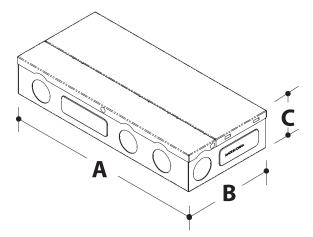
This power supply is to be installed in accordance with Article 450 of the National Electrical Code. The power supply must be installed in a well ventilated area and free from explosive gases and vapors. Proper operation requires the free flow of air. As this power supply is hardwired, it should be installed by a qualified electrician. UL class 2 recognized



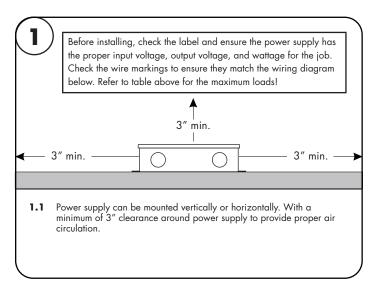
08312022

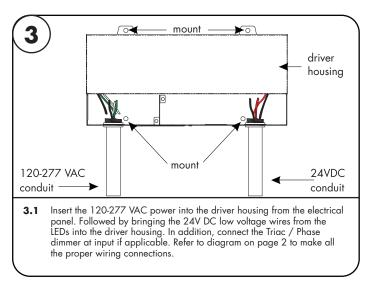
Niles, IL 60714 T 224.333.6033 F 224.757.7557 info@luminii.com www.luminii.com

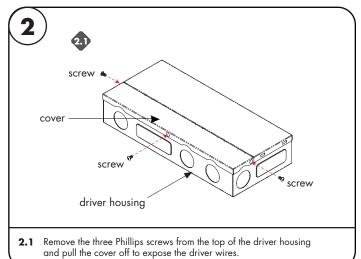
۱II



| MODELS | PDC-96-24 |
|------------------|-----------|
| MAX Load | 96 watts |
| A. Length | 8.25″ |
| B. Width | 4.10″ |
| C . Depth | 1.56″ |
| Net Weight | 2.20 lbs |







PDC PURE DC® Power Supply - Installation Instructions

Model PDC-96-24

Please read all instructions prior to installation and keep for future reference!

This power supply is to be installed in accordance with Article 450 of the National Electrical Code. The power supply must be installed in a well ventilated area and free from explosive gases and vapors. Proper operation requires the free flow of air. As this power supply is hardwired, it should be installed by a qualified electrician. UL class 2 recognized



